# Hand Hygiene Australia

### **Comprehensive Quiz for Hand Hygiene for Auditors Answers:**

Name:

#### Hospital / Health Service / State:

#### Email address:

#### Please <u>circle</u> the most correct answer. There is only one answer per question. Hand to HHA Workshop convenors after marking session

#### 1. What is a Moment 1?

- A. After touching a patient's surroundings
- B. After touching a patient
- C. After a procedure or body exposure risk
- Before touching a patient

#### 2. What is a Moment 2?

- A. Before touching a patient
- B. After touching a patient
- Before a procedure
- D. After touching a patient's surroundings

#### 3. What is a Moment 3?

- A. After an operation
- B. After a needlestick injury
- After a procedure or body fluid exposure risk
- D. After touching a patient

#### 4. What is a Moment 4?

- A. After a procedure
- B. Before a patient
- C. After anything
- After touching a patient

#### 5. What is a Moment 5?

- After touching a patient's surroundings
- B. After touching a patient
- C. After touching a patient's IV
- D. After touching a patient's IDC

## 6. Which of the following are recorded as a Moment 1?

- A. Before shaking hands with patient
- B. Before taking a patient's pulse
- C. Before brushing a patient's hair
- All of the above

## 7. Which of the following are recorded as a Moment 2?

- Before performing venipuncture
- B. After performing venipuncture
- C. Before assisting a patient to sit up
- D. All of the above

## 8. Which of the following are recorded as a Moment 3?

- A. After any Moment 2
- B. After any body fluid exposure
- C. After cleaning up a spill of urine on the floor
- All of the above

#### 9. Which of the following are recorded as a Moment 4?

- A. After touching an IDC
- After any Moment 1
- C. Before cleaning a patient's dentures
- D. After touching the patient's surroundings without touching the patient

#### 10. Which of the following are recorded as a Moment 5?

- A. After touching the patient's surroundings after touching the patient
- After touching the patient's surroundings without touching the patient
- C. After touching the patient's surroundings whilst cleaning up a urine spill
- D. After touching a patient's bed curtain partition

#### 11. When should a Moment 1 be recorded?

After observing HCW hand hygiene action:

- A. Before touching the IV machine attached to patient
- B. Before reading an IDC measure
- C. Before touching a patient
- All of the above

#### 12. When should a Moment 2 be recorded?

- After observing HCW hand hygiene action:
- A. Before preparing oral medication
- Before administering IV medication
- C. Before cleaning the bed side locker
- D. Before applying an oxygen mask

#### 13. When should a Moment 3 be recorded?

After observing HCW hand hygiene action:

- A. Immediately after a procedure
- B. Immediately after placing a pathology specimen jar in the pathology bag
- C. Immediately after touching a drainage bag
- All of the above

#### 14. When should a Moment 4 be recorded?

After observing HCW hand hygiene action:

- A. After performing non-invasive observations
- B. After touching the patient & before commencing a procedure
- C. After touching the patient before touching the curtains
- All of the above

#### 15. When should a Moment 5 be recorded?

After observing HCW hand hygiene action:

- After touching a patients table only
- B. After touching a patient's table after touching the patient
- C. After touching a curtain partition
- D. All of the above



Please fill in the Hand Hygiene Australia audit tool below each of the following questions. Note. If it is not stated, don't assume answers.

## 16. Nurse (N) walks in, picks up drain bottle to view it, puts it down, writes on the medical chart, washes hands, then leaves

		rub	🔿 on		$\bigcirc$ 1 $\bigcirc$ 2	🗌 rub	🔿 on		$\bigcirc$ 1	🗌 rub	🔿 on
N		wash	off	N		🗌 wash	off	N		🔵 wash	off
	□ 4 □ 5	e missed	☐ cont.		4 5	missed	cont.		● 4	missed	cont.

17. Doctor (DR) walks in and touches the patient on the shoulder without being observed to perform hand hygiene

_	• 1 • 2	rub	🔿 on	○ 1 ○ 2	🗌 rub	🔿 on	○ 1 ○ 2	🗌 rub	🔿 on
Dr		wash	off	3	wash	off	3	wash	off
	□ 4 □ 5	e missed	Cont.	□ 4 □ 5	missed	Cont.	□ 4 □ 5	☐ missed	Cont.

18. Nurse (N) ABHR, assists a patient back to bed, uses ABHR, then assists another patient to stand up, uses ABHR, then leaves

	• 1 • 2	🕘 rub	🔿 on		○ 1 ○ 2	🕘 rub	🔿 on		• 1 • 2	🕘 rub	🔿 on
N		wash	off	N	3	🗌 wash	off	N		wash	off
	□ 4 □ 5	missed	□ cont.		● 4	☐ missed	cont.		□ 4 □ 5	☐ missed	cont.
	○ 1 ○ 2	🕘 rub	🔿 on		○ 1 ○ 2	🗌 rub	🔿 on		○ 1 ○ 2	🗌 rub	🔿 on
N		wash	off			wash	off			wash	off
	● 4 □ 5	missed	☐ cont.		4 5	☐ missed	cont.		□ 4 □ 5	☐ missed	cont.

19. Student Allied Health (SAH) walks into patient room, uses ABHR, helps the patient out of bed, moves the curtain back, then helps the patient to walk out of the room

		🔵 rub	🔿 on		$\bigcirc$ 1	🗌 rub	🔿 on	0.11		🗌 rub	🔿 on
SAH		wash	off	SAH		wash	off	SAH		wash	off
	□ 4 □ 5	missed	Cont.		• 4 5	I missed	<b>cont</b> .		□ 4 □ 5	missed	cont.


20. Cleaner (D) walks in with gloves already on, wipes over bed table, moves to next patient area, wipes over bed table, moves to third patient area, wipes over bed table, takes gloves off, washes hands then walks out





True or False Questions. Please read the scenario and then decide if the audit sheet is filled in correctly

21. Nurse (N) walks in, uses ABHR, takes a patient's BGL, uses ABHR, then leaves



## 22. Student Allied Health (SAH) walks in, puts gloves on, helps patient to sit up in bed, takes gloves off, uses ABHR, then leaves


	rub	) on		🖉 rub	🔿 on	○ 1 ○ 2	🗌 rub	🔿 on
SAAT 3	wash	off	57111 🗌 3	🗌 wash	i off	3	🗌 wash	off
	missed	□ cont.	● 4 □ 5	☐ missed	<b>cont</b> .	4 5	☐ missed	cont.
True				1			I	1
False								

## 23. Phlebotomist (BL) walks in, uses ABHR, reads patient name band, goes back to trolley, uses ABHR, puts gloves on, takes blood, puts specimen in pathology bag, takes gloves off, then leaves

	• 1 • 2	🕘 rub	🔿 on		○ 1 ○ 2	l rub	🔿 on		<ul><li>○ 1</li><li>● 2</li></ul>	🔵 rub	• on
BL		wash	off	BL	3	wash	🗌 off	BL		wash	off
	□ 4 □ 5	missed	□ cont.		<ul><li>4</li><li>5</li></ul>	missed	cont.		□ 4 □ 5	☐ missed	cont.
	○ 1 ○ 2	rub	🔿 on		○ 1 ○ 2	rub	🔿 on		○ 1 ○ 2	🗌 rub	O on
BL		wash	off			wash	off			wash	off
	□ 4 □ 5	missed	□ cont.		4 □ 5	missed	cont.		□ 4 □ 5	☐ missed	cont.
	True					l	I			ł	I

24. Nurse (N) walks in, uses ABHR, picks up the medical chart, reads it, puts it down, uses ABHR, then leaves


False






#### True or False Questions. Please read the scenario and then decide if the audit sheet is filled in correctly

25. Nurse (N) walks in, uses ABHR, checks patient's BP, uses ABHR, then leaves



#### 26. Dietitian (AH) walks in, checks flow rate on NG feed by pressing buttons on pump, uses ABHR, then leaves



27. Nurse (N) walks in, holds up IDC to read, puts IDC down, picks up wound drain bottle to view it, puts wound drain bottle down, uses ABHR, then leaves

N	● 1 ○ 2 □ 3 □ 4 □ 5	<ul><li>☐ rub</li><li>☐ wash</li><li>Ø missed</li></ul>	<ul> <li>on</li> <li>off</li> <li>cont.</li> </ul>	N	<ul> <li>1</li> <li>2</li> <li>3</li> <li>4</li> <li>5</li> </ul>	<ul><li>☐ rub</li><li>☐ wash</li><li>ⓓ missed</li></ul>	<ul> <li>○ on</li> <li>□ off</li> <li>□ cont.</li> </ul>	N	<ul> <li>1</li> <li>2</li> <li>3</li> <li>4</li> <li>5</li> </ul>	<ul><li>☐ rub</li><li>☐ wash</li><li>☑ missed</li></ul>	<ul><li>on</li><li>off</li><li>cont.</li></ul>
N	<ul> <li>1</li> <li>2</li> <li>3</li> <li>4</li> <li>5</li> </ul>	<ul><li>rub</li><li>wash</li><li>missed</li></ul>	<ul><li>on</li><li>off</li><li>cont.</li></ul>		<ul> <li>○ 1</li> <li>○ 2</li> <li>□ 3</li> <li>□ 4</li> <li>□ 5</li> </ul>	<ul><li>☐ rub</li><li>☐ wash</li><li>☐ missed</li></ul>	<ul><li>○ on</li><li>□ off</li><li>□ cont.</li></ul>		<ul> <li>○ 1</li> <li>○ 2</li> <li>□ 3</li> <li>□ 4</li> <li>□ 5</li> </ul>	<ul><li>rub</li><li>wash</li><li>missed</li></ul>	<ul><li>on</li><li>off</li><li>cont.</li></ul>
C	) True False										
28.	Student	nurse (SN) w	alks in, use	s ABI	IR, feed	s patient lund	:h, uses AE	BHR, t	hen leav	/es	
28. SN	Student         ●       1         ○       2         □       3         □       4         □       5	nurse (SN) w rub wash missed	alks in, use on off cont.	s ABI SN	HR, feed 1 2 3 4 5	s patient lunc rub wash missed	h, uses AE	BHR, t	hen leav	/es rub wash missed	<ul><li>on</li><li>off</li><li>cont.</li></ul>